molex

The IllumiMate™ microminiature wire-to-board system offers the smallest sizes and widest variety of low-power voltage options and mating configurations of any similar system for applications such as LED TVs and PC monitors

Molex's IllumiMate wire-to-board connector system addresses the needs of the fast-changing electronics industry by providing a single system with different mating and voltage configurations. This allows makers to design various models around a single connector type and footprint pattern.

The main difference between the IllumiMate 1.25mm and 1.00mm pitch versions is size and voltage requirements. The IllumiMate 1.0 family saves on average about 50% of space compared to IllumiMate 1.25. This was demanded by customers to meet thinner screen designs. The IllumiMate 1.0 family also offers lower voltage options than the IllumiMate 1.25 range to help achieve lower power consumption.

Both the IllumiMate 1.25 and 1.00mm families share certain key features such as: positive and friction locks for secure latching; guide ribs to facilitate mating and prevent housing movement; front solder tabs for strong PCB retention; and a dual-contact terminal design for electrical contact assurance.

The combination of small size and various circuit size and voltage options provide unique advantages and a single footprint design for any application that may include various models with different functionalities.



1.00mm pitch



1.25mm pitch

Features and Benefits

Ultra-narrow width	Meets needs of thin-screen LED TVs and compact applications
Inner positive and friction locks	Ensures secure mating assurance and space savings
Dual-contact-terminal design	Enables added electrical contact assurance
Wide variety of mating and voltage/ current configurations	Provides protection to terminal contact area
Fully-shrouded housing	Meets various design needs
LCP material	Withstands high-temperature environments
Manufacture and Association (Control	

Markets and Applications

Consumer Electronics

- LED TV
- Mobile Games

Personal Computers

- Desktop LED monitor
- Notebook
- Tablet



PC LFD Monitor

Medical

- Diagnostic equipment
- Radiology equipment





Medical

IllumiMate™ 1.00 and 1.25mm Pitch Wire-to-**Board Connector** System, SMT, Narrow Width, **Positive Lock**

1.00mm Pitch System

104127 Header, 4 and 5 Circuits

104128 Housing, 4 and 5 Circuits

104539 Female Terminal

104193 Right-Angle Header, 6 Circuits

104192 Housing, 6 Circuits

104596 Female Terminal

104127 Vertical Header, 6 Circuits

104128 Housing, 6 Circuits

104141 Vertical Header, 10 Circuits

104142 Housing, 10 Circuits

1.25mm Pitch System

104130 Vertical Header, 3 and 5 Circuits

104131 Housing, 3 and 5 Circuits

104539 Female Terminal

104099 Vertical Header, 10 Circuits

104105 Housing, 10 Circuits

104521 Female Terminal **502381** Female Terminal

104122 Vertical Header, 6 Circuits

104121 Housing, 6 Circuits

104521 Female Terminal

104086 Right-Angle Header, 4 Circuits

104085 Housing, 4 Circuits

104078 Right-Angle Header, 6 Circuits

104077 Housing, 6 Circuits

104505 Female Terminal

104091 Right-Angle Header, 5-25 Circuits

104092 Housing, 5-25 Circuits



Additional Product Features

Robust Component Offering

Tin-plated terminals with two points of contact for secure electrical performance

High-temperature LCP housings and headers

Durable tin-plated header pins for secure contact

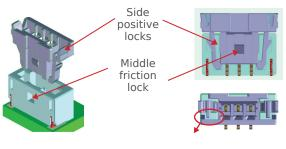
Wide solder tabs for secure PCB retention

IllumiMate™
1.00 and 1.25mm
Pitch Wire-toBoard Connector
System, SMT,
Narrow Width,
Positive Lock

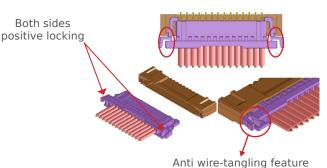
Both pitch versions offer similar component variations and features (1.00mm pitch version shown above)

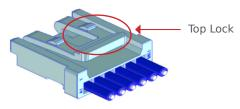
Secure Positive Locking

1.00mm Pitch Version







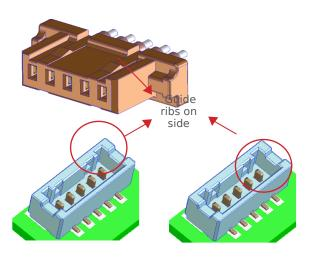


Right-angle six-circuit version

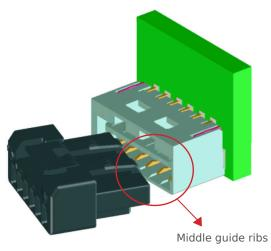
Both pitch versions offer similar locking features including side positive locks with anti wire-tangling feature and middle friction lock with window for visible mating assurance

Polarization Guide Ribs

1.00mm Pitch Version



1.25mm Pitch Version



Polarization guide ribs on each version prevent improper mating, protect pins and prevent the connector from moving from side to side

The 1.00mm pitch version has guide ribs located on the housing ends, while the1.25mm pitch version has them more towards the middle



IllumiMate™
1.00 and 1.25mm
Pitch Wire-toBoard Connector
System, SMT,
Narrow Width,
Positive Lock

Dimensional and Specification Comparison

Dimensional Comparison of Molex IllumiMate™ 1.00mm and 1.25mm Pitch Versions

Туре	Circuit	Mated Height Comparison (mm)								
		Molex Illur	miMate 1.00	mm Pitch	Molex IllumiMate 1.25 Pitch					
		H W		L	Н	W	L			
Right Angle	14/15 Circuits*	3.40	6.75	20.30	4.35	8.00	22.25			
Vertical	5	4.90	2.90	7.04	5.90	2.90	9.80			
	10	5.90	2.90	13.65	7.80	4.30	16.0			

^{*}Note: 14 circuit version dimensions shown for IllumiMate 1.0 versus 15-circuit for IllumiMate 1.25

The IllumiMate 1.0 family offers space savings in height, width and length up to 50% for most mated pairs versus IllumiMate 1.25

Specification Comparison of Molex IllumiMate™ 1.00mm and 1.25mm Pitch Versions

Specification	IllumiMate 1.0	IllumiMate 1.25		
Sub Families	5	5		
Circuit sizes (Vertical)	4, 5, 6, 10	3, 5, 10		
Circuit sizes (Right Angle)	6	4, 5, 6, 10, 15, 20, 25		
Current options	1.0A, 1.5A	1.0A, 1.5A		
Voltage options	60V, 100V, 150V	200V, 300V		
Wire Gauge (AWG)	30, 32	26-32		

The IllumiMate 1.0 family offers the same amperage options as the IllumiMate 1.25 family, but different options in other areas such as voltage, circuit sizes and wire gauge



Specifications/Ordering Information

REFERENCE INFORMATION

Packaging: Headers (Tray); Housings (Bag); Terminals (Reel) Designed In: mm RoHS Compliant: Yes Low Halogen: Yes

ELECTRICAL

Current: 1.0A, 1.5A (See ordering information for further details)
Voltage: (See ordering Information)
Contact Resistance: 20 milliohms Max.
Dielectric Withstanding Voltage: (See

ordering information)

MECHANICALDurability: 30 cycles

PHYSICAL

Terminal: Phophor Bronze Housing/Header: LCP, glass-filled Header Pin: Phosphor Bronze

Plating: Tin

Operating Temperature: -25 to 130°C

IllumiMate™
1.00 and 1.25mm
Pitch Wire-toBoard Connector
System, SMT,
Narrow Width,
Positive Lock

1.00mm Pitch Type Ordering Information

	Order No.				Configuration	Plating	Current	Voltage	Dielectric Withstanding Voltage
Header	Housing	Terminal	Wire Range	Circuit Size					
104127-0410	104128-0400	104539-8002	30, 32 AWG	4	Vertical	Tin	1.0A	60V	600V AC
104127-0510	104128-0500	104559-8002	30, 32 AWG	5	vertical				
104127-0620	104128-0610	104539-8002	30, 32 AWG	6	Vertical		1.0A	100V	900V AC
104193-0610	104192-0600	104596-8003	30, 32 AWG	6	Right Angle		1.0A	100V	900V AC
104141-1010	104142-1000	104539-8002	30, 32 AWG	10	Vertical		1.5A	150V	900V AC

1.25mm Pitch Type Ordering Information

Order No.		Wire Range	Circuit Size	Configuration	Plating	Current	Voltage	Dielectric Withstanding	
Header	Housing	Terminal		3120					Voltage
104130-0310	104131-0300	- 104539-8102	28, 30, 32 AWG	3			1.0A	300V	1,200V AC
104130-0510	104131-0500			5					
104099-1017	104105-1000	104521-6001	26, 28, 32 AWG	10	Vertical		1.5A	200V	1,000V AC
104099-1017	104105-1000	502381-0000	26, 28 AWG	10					
104086-0410	104085-0400		28 AWG	4	Diaht Anala		1.0A	200V	900V AC
104078-0610	104077-0600	104505-8003		6	Right Angle	Tin			
104091-0520	104092-0500			5			1.5A	200V	1,000V AC
104091-1020	104092-1000			10					
104091-1520	104092-1500	104521-6001	26, 28, 32 AWG	15	Right Angle				
104091-2020	104092-2000		20 25	20					
104091-2520	104092-2500]							